

#### Government of Karnataka Drugs Control Department Board of Examining Authority

P. Kalingarao Road, Subbaiah Circle, Bengaluru - 560 027

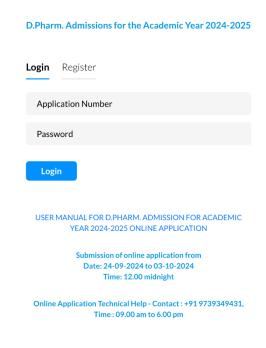
# <u>User Guide D.Pharma Admissions for the Academic Year 2024-2025 Online</u> <u>Application</u>

Visit: <a href="https://beadpharmacy.org/studentcounselling2024/">https://beadpharmacy.org/studentcounselling2024/</a>

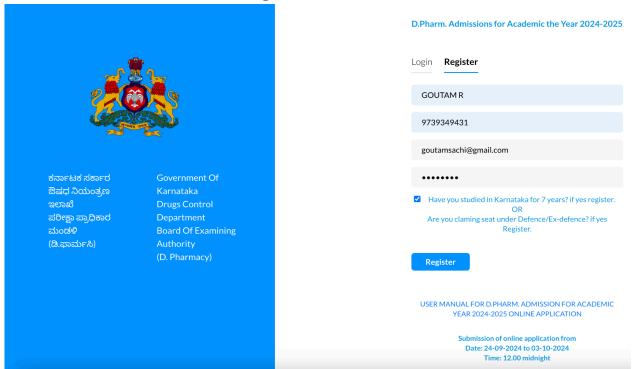
#### **Home Screen**

D.Pharma home page will open and then you need to click on Register.



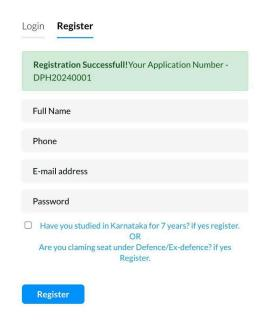


### **Registration Form**



- All fields marked with \* are mandatory
- Enter the Candidate's Name, Contact Number, Email and Password.
- Password: Create your own password. Password should contain minimum of 8 characters and maximum of 10 characters.
- Enter valid contact mobile phone number and mail id in the Registration form, to receive mail alerts for your application number and password.
- Candidate who studied in Karnataka for 7 years or claming seat under defence/ exdefence, need to click the checkbox button.

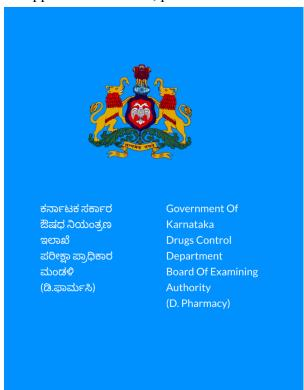


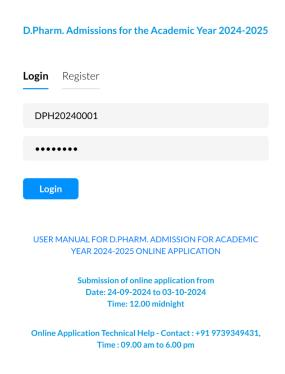


- After successful registration, the candidate will get a "Registration Successful" message with Application Number and Password to his/her mail id provided during registration.
- Candidates are required to make a note of their Application number and password for further process.

## **Login Form**

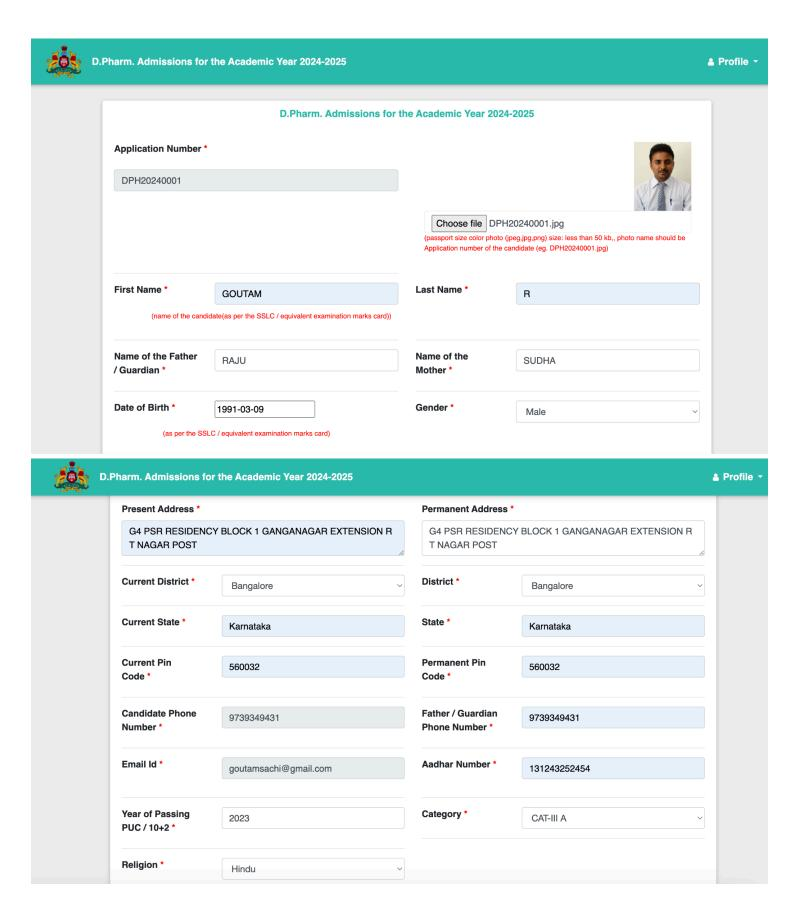
After successful registration, the candidate / user will be directed to Login page. To login, please enter Application Number, password. After successful login, candidate can fill up the details in Application form.





#### STUDENT INFORMATION FORM

- Once the user/candidate has entered Login credentials, he/she will be directed to the filling of online application from for entering the details.
- In this form, there are tabs namely Student Information, Study Details, Photo & Declaration.





Note:Please enter biology marks as zero (0) if you have opted for any other course than PCMB.

Subjects	Max Marks	Obtained Marks
Physics	100	98
Chemistry	100	87
Biology	100	78
Maths	100	76

Total Marks (PCB)	Obtained Marks (PCB)	Percentage (PCB) 87.67
Total Marks (PCM)	Obtained Marks (PCM)	Percentage (PCM)
300	261	87.00

D.Pharm. Admissions for the Acad	emic Year 2024-2025			♣ Profile ▼
Reservation Category Applicable				
Non - Hyderabad Karnataka *	•	Hyderabad Karnataka *	0	
General		General		_
Rural Quota		Rural Quota		
Kannada Medium		Kannada Medium		
Govt of India		Govt of India		
Physically Handicapped(Certificate from Government Medical officer)		Physically Handicapped(Certificate from Government Medical officer)		
Political Sufferer		Political Sufferer		
Defence / Ex-Servicemen Quota		Defence / Ex-Servicemen		
		CAPF / EX-CAPF		
CAPF / EX-CAPF		Sports		
Sports		NCC		
NCC		Scouts & Guides		

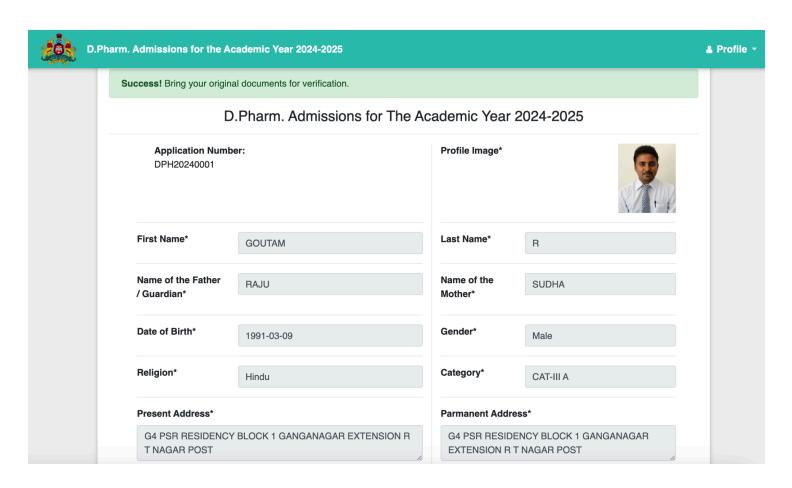


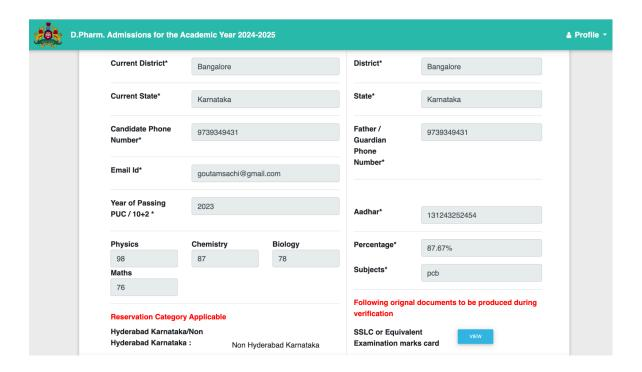


following orignal documents to be produced during verification

SR. NO	PARTICULARS	REQUIRED	FORMAT	UPLOAD FILE		
1	SSLC or Equivalent Examination Marks Card *	Required	JPG,JPEG, PNG	Choose file No file chosen		
2	PUC / 10+2 Marks Card *	Required	JPG,JPEG, PNG	Choose file No file chosen		
3	Address / Photo ID Proof (Passport/Voter ID/Other) *	Required	JPG,JPEG, PNG	Choose file No file chosen		
4	Aadhar Card *	Required	JPG,JPEG, PNG	Choose file No file chosen		
5	Caste Certificate	Optional	JPG,JPEG, PNG			
6	Category / Reservation certificate, if claiming under particular category / reservation	Optional	JPG,JPEG, PNG			
7	Study Certificate ( candidate should be studied in Karnataka for minimum 7 years ) •	Required	JPG,JPEG, PNG	Choose file No file chosen		

- Select the check boxes for special categories that are applicable for you.
- Before clicking on submit button in declaration tab, please read the instructions given in the how to apply carefully and make sure that all the details entered are correct to the belief and knowledge of user/candidate.
- If the user/candidate is willing to make any changes in his/her application, he/she is advised to do so before declaration. No modification is allowed in the application after Declaration.
- If the user/candidate is sure about the details entered by him/her is correct and feels no changes are required, and then he/she can select the Check box and click on the Submit button. This will be the final submission.
- After click on submit button candidate get submission message with Application Number.
- After making the entries click on Submit button, that particular details will be saved as shown in below figure.





• Candidate can download the printout of the application at any stage of the filling of online application. Print out of application is very important for the further process.

#### PRINT ACKNOWLEDGEMENT

